

Worry Less. Measure More.





The Impact of Control

A single innovative instrument can give you better process control and improve the performance of any one of your production assets: personnel, equipment, energy use, or inventory. Employing multiple instruments can positively impact the performance of all areas of your enterprise.

Foxboro instruments are allied with various industry-leading brands that result in systems, software, and services that dramatically improve your operation's economic, safety, and environmental performance. In addition, the deployment of multiple, advanced measurement systems will enhance the availability and utilization of all the assets on which your success depends.



Foxboro instrumentation sets the industry standard for performance in a wide variety of measurement technologies:

- Pressure transmitters that provide best-in-class accuracy levels and the longest standard and optional warranties in the industry
- Flowmeter technolgies: Magnetic, Vortex shedding and Coriolis that provide unparalleled solution for liquids, gases and steam
- Process analytical sensors that revolutionize pH and conductivity measurement
- **Temperature transmitters** providing accurate and reliable measurements in the harshest of environments
- Level measurement including LevelStar Buoyancy and LevelWave Radar devices for the widest choice of installation and applications
- Accutech provides wireless measurements where traditional instruments struggle with operation and budget goals

Foxboro instruments provide accurate, reliable measurement and analysis of pressure, flow, level, and process analytical variables so you have the process control you need for maximum integration and interoperability — all at competitive prices, low cost of ownership, and 24-hour worldwide support from a single source.



Pressure Product Portfolio

S Series Pressure Transmitters



I/A Series Pressure Transmitters



Multivariable Pressure Transmitters



Accessories (seals, remote seals, manifolds)





Foxboro Pressure Transmitter Family:

Gauge, absolute, differential pressure, flange level and remote seals — from basic requirements to the most comprehensive and challenging applications in your plant.

The Foxboro Pressure Transmitter Family: The Perfect Fit for Your Application

Foxboro pressure transmitters combine field-proven, reliable silicon strain-gauge sensor technology and quality manufacturing processes.

This family covers a broad range of pressure applications, including differential, gauge, and absolute pressure, as well as remote seal and flanged level. A wide variety of materials, flange sizes, and other options will suit every application.

Each transmitter uses the same innovative topworks packaging with modular intelligent electronics — greatly simplifying your installation, operation, maintenance, and spare parts requirements.

The premium Foxboro line includes pressure transmitters with the highest accuracy and longest warranties (5 years) in the business.



S Series: New Generation of Pressure Transmitters — IDP10S, IGP10S and IAP10S

Intelligent, two-wire transmitters provide precise, reliable measurement of differential, absolute, or gauge pressure, and transmit a 4-20 mA output signal with a superimposed HART® digital signal for remote configuration and digital transmitter output.



IDP10S



IAP10S / IGP10S

Key S Series Features

- FoxCal technology 11 calibration curves stored internally
- Time in Service
- 100 mSec Response Time
- 5-year warranty as standard
- Local Display configuration capability
- High Turndown¹ (400:1) capability

Innovative Fox-Cal Technology

So what are the benefits for you?

- Increase accuracy with the patented Foxboro multiple calibration technology (FoxCal)
- · Reduce inventory costs over a wide range of applications that traditionally require multiple stocked transmitters
- Time in Service for advanced diagnostics
- · Easy to use with LCD indicator and onboard push buttons for easy configuration
- 5-year warranty as standard
- · Industry leading turndown capability

Multiple Calibration Technology

Unique patented multiple calibration technology (FoxCal) feature eliminates the need for a traditional single span calibration at an application-specific pressure range.

- · Uses multiple calibrated ranges stored in the onboard memory
- 11 calibration ranges are pre-set in the factory
- No re-calibration required from 2.5% to 100% of the upper range limit (URL)

Time in Service

Enables customers to accurately track time in service and allows for predictive maintenance.

Similar to how an odometer allows an automobile owner to track the total number of miles driven and a trip odometer tracks the number of miles driven since a user-defined starting point, the IDP10S, IGP10S, and IAP10S transmitters allow you to keep track of the number of days the transmitter has been in service.

- Tracks total number of days the transmitter has been powered up in the field over its lifetime (total days)
- Tracks the number of days the transmitter has been powered up since the last Time in Service meter reset (user days)

Wide Turndown Ranges

Excellent performance is maintained over an industry leading wide turndown range, meaning that an IDP10S, IGP10S, or IAP10S transmitter performs better than two to three separate transmitters designed to cover the same turndown range.

Setting the Standard

Models IDP10S, IGP10S, and IAP10S provide superior functionality, performance, and durability, as well as a broad selection of materials, connections, and ranges. They offer high performance with accuracy of $\pm 0.060\%$ of span at turndowns or exceeding up to 10:1 for popular models and 0.05% of reading (digital mode) at turndowns of 30:1 or greater.

This greatly simplifies your planning, ordering, spares procurement, and stocking.

¹400:1 — Turndown refers to maximum resolution

S Series: Patented FoxCal™ Multiple Technology Embedded

A totally unique patented technology that contributes to precise reliable measurement, high turndown without sacrificing reference accuracy, and excellent stability.



Improved Process Accuracy

Our unique FoxCal technology eliminates the need for traditional single span curve calibrations at application-specific pressure ranges. The device can automatically transition to the most appropriate calibration curve based on the transmitter input, therefore maintaining measurement reference accuracy.

Increased Plant Efficiency

Time in Service meter tracks both total number of days powered up over a device lifetime and is read-only. A second Time in Service meter can be reset to zero and accommodates periodic annunciations for maintenance scheduling.

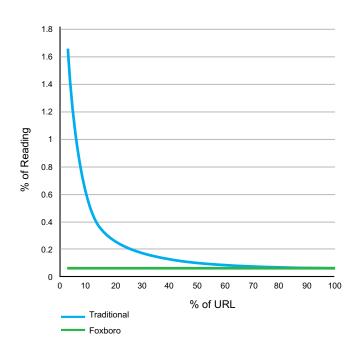
Reduced Inventory Cost

A wide range of applications that normally would use multiple separate transmitters now need only one. Fewer types of transmitter sensors are required, which means fewer spare parts and reduced inventory.

Less Chance of Wrong Sensor Selection

Additionally, the transmitter will transition to the most appropriate calibration curve, delivering the most accurate data even if the operating pressure is temporarily increasing. Typically, one S Series range covers 95% of plant pressure sensor requirements.

Accuracy of Transmitters



S Series maintains the same accuracy until 2.5% of the URL. Traditional transmitters begin to degrade at a much higher percentage.

A Whole Range for Your Applications, Including the Most Specific Ones

Our IMV30 multivariable transmitter measures absolute pressure, differential pressure, and process and transmitter temperatures, as well as calculating mass flow rate.



Multivariable for Multiple Savings

The Foxboro Model IMV25 multivariable transmitter supplies pressure, differential pressure, and temperature measurement in a single instrument. It takes full advantage of digital communications for multiple measurements.

Minimizing the number of transmitters and process penetrations will give you significant savings for purchase, installation, and maintenance.

Solve the Multivariable Flow Equation

Our Model IMV30 is designed so comprehensive flow equations reside right in the transmitter. You receive highly accurate pressure- and temperature-compensated mass or volumetric flow rate calculations.

With this impressive meter, DP at full flow can be as low as 0.12 kPa (0.5 in H_2O) and as high as 210 kPa (840 in H_2O).

Boiler Drum Level Issues?

Our Model IMV31 is designed to accurately measure drum level. This IMV31 has built-in steam density tables and helps compensate for boiler shrinkage and swelling.

10

Integration and Design to Fit Your Needs

Easy Integration into Your System

Select the level of transmitter output you need: analog outputs of 4-20 mA or 1 to 5 V dc (low power) or digital communications using HART or FOUNDATION Fieldbus protocol. Modbus communication is also supported on the IMV25 multivariable transmitter.

Installation Versatility

Choose from traditional or new low-profile structures to get the best installation method for your application. The traditional structure retains the industry standard "right-angle" design with process connections in the horizontal plane.

Low-profile structures provide process connections in the vertical plane, facing downward when the transmitter is in the upright position. They are ideal for replacing Coplanar™ transmitters or for meeting Coplanar-type installation requirements that use a similar mounting arrangement.

LP1 low-profile structures make economical, small, lightweight transmitters that are ideal for direct manifold mounting. A single vent/drain screw is provided on each side, positioned to allow both vertical and horizontal mounting.

LP2 low-profile structures are full-featured designs suitable for either direct manifold or bracket mounting. Threaded holes are provided for mounting to existing or new brackets. Separate vent and drain screws on both sides offer complete venting and draining in the upright position.

Need More Performance?

Need the best possible performance for both DP and GP applications? Turn to our IDP50 and IGP50 premium-performance transmitter models. These models are ideal for challenges such as differential head measurement for wide-ranging flows, or applications demanding low ambient temperature effect, small spans, or high stability.

Accuracy leads the industry at $\pm 0.025\%$ of span for turndowns up to 10:1 and within $\pm 0.05\%$ even at turndowns as high as 80:1; stability is better than $\pm 0.02\%$ URL per year for five years, with extremely low total probable error (TPE).

The interchangeability and intelligence of our differential pressure transmitter comes through when the pressure is on. A choice of traditional or low-profile structures allows you to select the best installation method for each application, while maintaining common configuration, operation, and maintenance procedures.



Pressure Transmitters



Model		IAP10S / IGP10S
Type / Design		Absolute / Gauge / Inline
Communication Protocols		HART
FoxCal Technology (Patented)		Yes
Reference Accuracy	HART - Analog	±0.060% Span
	HART - Digital FOUNDATION Fieldbus	±0.05% Reading
	4-20 mA	n/a
	1 to 5 V dc	n/a
Response Time		100 mSec
Turndown Ratio		400:1
Temperature Range		-40°C to +85°C -40°F to +185°F
Process Temperature Range	Silicone Fill Fluid	-46°C to +121°C -51°F to +250°F
	Inert Fill Fluid	-29°C to +121°C -20°F to +250°F
Supply Voltage	HART	11.5 to 42 V dc
	FOUNDATION Fieldbus	n/a
	Analog	n/a
	Low Power	n/a
Ingress Protection Rating		IP66 / IP68
Housing Material		Aluminum & 316 Stainless Steel
Certifications and Approvals		FM, CSA, ATEX, IECEx
Warranty		5 Years
Process Connections	Standard	1/2" NPT External; 1/4" NPT Internal
	Sanitary	No
	Pulp & Paper	No
	High Pressure	No
Remote Seals and Closed-Coupled Seals	Yes	Yes
Specifications*		PSS 2A-1C13 P







IAP10 / IGP10	IAP20 / IGP20	IGP50
Absolute / Gauge / Inline	Absolute / Gauge / Dual Head	Gauge / Inline
HART, FF ¹ ITK5	HART, FF ¹ ITK5	HART, FF ¹ ITK5
No	No	No
±0.060% Span	±0.060% Span	±0.025% Span
±0.050% Span	±0.050% Span	±0.025% Span
±0.20% Span	±0.20% Span	n/a
±0.10% Span	±0.10% Span	n/a
500 mSec	500 mSec	500 mSec
30:1	30:1	80:1
-40°C to +85°C -40°F to +185°F	-40°C to +85°C -40°F to +185°F	-40°C to +85°C -40°F to +185°F
-46°C to +121°C -51°F to +250°F	-46°C to +121°C -51°F to +250°F	-46°C to +121°C -51°F to +250°F
-29°C to +121°C -20°F to +250°F	-29°C to +121°C -20°F to +250°F	-29°C to +121°C -20°F to +250°F
11.5 to 42 V dc	11.5 to 42 V dc	11.5 to 42 V dc
9 to 32 V dc	9 to 32 V dc	9 to 32 V dc
11.5 to 42 V dc	11.5 to 42 V dc	n/a
9 to 30 V dc	9 to 30 V dc	n/a
IP66 / IP68	IP66 / IP68	IP66 / IP68
Aluminum & 316 Stainless Steel	Aluminum & 316 Stainless Steel	Aluminum & 316 Stainless Steel
FM, CSA, ATEX, IECEx, TÜV SIL2	FM, CSA, ATEX, IECEx, TÜV SIL2	FM, CSA, ATEX, IECEx
5 Years	5 Years	5 Years
1/2" NPT External; 1/4" NPT Internal	1/4" & 1/2" NPT; 1/4" & 1/2" RC	1/2" NPT External; 1/4" NPT Internal
Yes	Yes	No
Yes	Yes	No
Yes	No	No
Yes	No	No
PSS 2A-1C13 E	PSS 2A-1C13 E	PSS 2A-1C13 H

¹ FF = FOUNDATION Fieldbus.

^{*} Please use this term in our search window on www.schneider-electric.com to access more product details.

Pressure Transmitters (continued)





Model		IDP10S	IDP10
Type / Design		Differential / Traditional Low-Profile 1 and 2	Differential / Traditional Low-Profile 1 and 2
Communication Protocols		HART	HART, FF ¹ ITK5 Analog, Low Power
FoxCal Technology (Patented)		Yes	No
Reference Accuracy	HART - Analog	±0.060% Span	±0.060% Span
	HART - Digital FOUNDATION Fieldbus	±0.05% Reading	±0.050% Span
	4-20 mA	n/a	±0.20% Span
	1 to 5 V dc	n/a	±0.10% Span
Response Time		100 mSec	500 mSec
Turndown Ratio		400:1	30:1
Temperature Range		-40°C to +85°C -40°F to +185°F	-40°C to +85°C -40°F to +185°F
Process Temperature Range	Silicone Fill Fluid	-46°C to +121°C -51°F to +250°F	-46°C to +121°C -51°F to +250°F
	Inert Fill Fluid	-29°C to +121°C -20°F to +250°F	-29°C to +121°C -20°F to +250°F
Supply Voltage	HART	11.5 to 42 V dc	11.5 to 42 V dc
	FOUNDATION Fieldbus	n/a	9 to 32 V dc
	Analog	n/a	11.5 to 42 V dc
	Low Power	n/a	9 to 30 V dc
Ingress Protection Rating		IP66 / IP68	IP66 / IP68
Housing Material		Aluminum & 316 Stainless Steel	Aluminum & 316 Stainless Steel
Certifications and Approvals		FM, CSA, ATEX, IECEx	FM, CSA, ATEX, IECEx, TÜV SIL2
Warranty		5 Years	5 Years
Process Connections	Standard	1/2" NPT External; 1/4" NPT Internal	1/4" & 1/2" NPT; 1/4" & 1/2" RC
	Sanitary - Remote Seals Close Coupled	Yes	Yes
	Pulp & Paper - Remote Seals Close Coupled	Yes	Yes
	High Pressure	No	No
Remote Seals and Closed-Coupled Seals		Yes	Yes
Specifications*		PSS 2A-1C14 M	PSS 2A-1C14 C

14







IDP50	IDP31D	IDP15D
Differential / Traditional Low-Profile 1 and 2	Differential / Traditional	Draft Range Differential / Traditional
HART, FF ¹ ITK5	HART	HART
No	No	No
±0.025% Span	±0.050% Span	±0.04% Span
±0.025% Span	±0.050% Span	n/a
n/a	n/a	n/a
n/a	n/a	n/a
500 mSec	500 mSec	500 mSec
80:1	400:1	80:1
-40°C to +85°C -40°F to +185°F	-40°C to +85°C -40°F to +185°F	-40°C to +85°C -40°F to +185°F
-46°C to +121°C -51°F to +250°F	-46°C to +121°C -51°F to +250°F	-40°C to +70°C -40°F to + 158°F
-29°C to +121°C -20°F to +250°F	-29°C to +121°C -20°F to +250°F	-40°C to +70°C -40°F to +158°F
11.5 to 42 V dc	11.5 to 42 V dc	11.5 to 42 V dc
9 to 32 V dc	n/a	n/a
n/a	n/a	n/a
n/a	n/a	n/a
IP66 / IP68	IP66 / IP68	IP66 / IP68
Aluminum & 316 Stainless Steel	Aluminum & 316 Stainless Steel	Aluminum & 316 Stainless Steel
FM, CSA, ATEX, IECEx	FM, CSA, ATEX, IECEx, TÜV SIL2	FM, CSA, ATEX, IECEx
5 Years	2 Years	2 Years
1/4" & 1/2" NPT; 1/4" & 1/2" RC	1/4" & 1/2" NPT; 1/4" & 1/2" RC	1/4" & 1/2" NPT; 1/4" & 1/2" RC
No	Yes	Yes
No	Yes	Yes
No	No	No
No	No	No
PSS 2A-1C14 L	PSS 2A-1C17 A	PSS 2A-1C17 A

¹ FF = FOUNDATION Fieldbus.

 $^{^{\}star}$ Please use this term in our search window on www.schneider-electric.com to access more product details.

Pressure Multivariable



Model ¹		IMV25
Digital Output		HART, Modbus
4-20 mA Output		HART
Analog Output		4-20 mA and 1 to 5 V dc
Remote Communication		HART, HART Communicator, PC-Based Configurator
Local Communication	Optional	LCD Indicator with Push Buttons and HART Transmitters
	Standard	LCD Indicator with Push Buttons and 4-20 mA / 1 to 5 V dc Transmitters
Accuracy — Under Refer Conditions in % of Calibr		Pressure and DP (10:1 turndown) $\pm 0.05\%$ Span Digital; $\pm 0.075\%$ Span 4-20 mA
Stability — Long-Term D	rift	Less than ±0.05% of URL per Year over a 5-Year Period
Measurement Type		Silicone Strain Gauge Sensors – Successfully Field-Proven
Sensor Material		316L Stainless Steel or Hastelloy C for Both Traditional and Low-Profile Structures
Sensor Fill Fluid		Silicone, Fluorinert
Upper Range Limit — Ma	ximum²	36.5 MPa (5,300 psi)
Ambient Temperature Ra	nge	-29°C to +82°C / -20°F to +180°F – Normal Operating Conditions
Process Temperature Ra	nge	-200°C and +850°C / -328°F and +1562°F
Supply Voltage	HART 4-20 mA	11.5 to 42 V dc; a Minimum Output Load of 250 Ω is Required
	4-20 mA Analog Output	11.5 to 42 V dc
	1 to 5 V dc Analog Output	9 to 15.5 V dc
Certifications and Appro	vals	EMC, ATEX, PED, CSA IEC IP66 / IP68 and NEMA 4X NAMUR NE 21 and NAMUR 105
Warranty		5 Years
Bypass Manifolds		Yes
Specifications*	HART	PSS 2A-1C15 B
	Modbus	PSS 2A-1C15 D





IMV30	IMV31
HART	HART
HART	HART
4-20 mA	4-20 mA
HART, HART Communicator, PC-Based Configurator	HART, HART Communicator, PC-Based Configurator
LCD Indicator with Push Buttons with HART Transmitters	LCD Indicator with Push Buttons with HART Transmitters
LCD Indicator with Push Buttons and 4-20 mA / 1 to 5 V dc Transmitters	LCD Indicator with Push Buttons and 4-20 mA / 1 to 5 V dc Transmitters
DP and AP ±0.05% Span Digital Flow Rate ±1.0% of Flow Rate for Typical Head Class Meter Applications	DP and AP ±0.05% Span Digital Level: ±0.3% of Maximum Level
Less than ±0.05% of URL per Year over a 5-Year Period	Less than ±0.05% of URL per Year over a 5-Year Period
Silicone Strain Gauge Sensors – Successfully Field-Proven	Silicone Strain Gauge Sensors – Successfully Field-Proven
316L Stainless Steel or Hastelloy C for Both Traditional and Low-Profile Structures	316L Stainless Steel or Hastelloy C for Both Traditional and Low-Profile Structures
Silicone, Fluorinert	Silicone, Fluorinert
36.5 MPa (5,300 psi)	20 MPa (3,000 psi)
-29°C to +82°C / -20°F to +180°F – Normal Operating Conditions	-29°C to +82°C / -20°F to +180°F – Normal Operating Conditions
-200°C and +850°C / -328°F and +1562°F	-200°C and +850°C / -328°F and +1562°F
11.5 to 42 V dc; a Minimum Output Load of 250 Ω is Required	11.5 to 42 V dc; a Minimum Output Load of 250 Ω is required
11.5 to 42 V dc	11.5 to 42 V dc
9 to 15.5 V dc	9 to 15.5 V dc
EMC, ATEX, PED, CSA IEC IP66 / IP68 and NEMA 4X NAMUR NE 21 and NAMUR 105	EMC, ATEX, PED, CSA IEC IP66 / IP68 and NEMA 4X NAMUR NE 21 and NAMUR 105
5 Years Standard / 17 Years Optional	5 Years Standard / 17 Years Optional
Yes	Yes
PSS 2A-1C15 A	PSS 2A-1C15 C

¹ NOTE: This is just a guide. Please consult the individual PSS's for exceptions, restrictions and more detailed information.
² Absolute Pressure measured directly. Gauge Pressure calculated from user-entered barometric pressure constant.
* Please use this term in our search window on www.schneider-electric.com to access more product details.

Flowmeter Product Portfolio

Magnetic Flowmeters



Vortex Flowmeters



Coriolis Flowmeters



Magnetic Flowmeters

Our complete magnetic flowmeter family, including MagPLUS, sets an industry standard for wide-ranging excellence.

The Flexible Solution for Most Flows

Magnetic flowmeters are designed to fit a wide range of applications, including water, slurries, chemicals, pharmaceuticals, and foodstuffs, in a wide range of industries. Foxboro magnetic meters are a reliable flow measurement solution with a lower cost of ownership and maintenance, with field-proven stability to maximize the availability of flow measurement.

For most applications, a Foxboro magnetic flowmeter with DC excitation is the ideal solution.

This efficient system comprises a Foxboro flanged body, wafer body, or sanitary magnetic flowtube coupled to an intelligent magnetic flow transmitter.

Foxbore October Coctober Cocto

Our transmitters boast such desirable features as automatic/manual empty tube pipe detection, bidirectional measurement, contact inputs for remote operability, and relay outputs for alarm functionality. You also receive flexible configuration to fit your control scheme, easy programming, and durable, modular construction.

In addition, our new MagPLUS flowmeters provide continuous diagnostic and self-tests, with the capability to identify coating and corrosion of the electrode, or change of flow profile. A new, unique feature is also available with MagPLUS, the virtual reference grounding. With the virtual grounding, electrodes or rings can be left out, simplifying and reducing installation costs while eliminating the risk of the accuracy being affected by an unstable ground on site.

Our flowtubes are available in a wide range of sizes (0.1" to 80", 3 mm to 2,000 mm) with an extensive variety of industrial and sanitary options.

These flowtubes can be used with most conductive fluids, including hard-to-handle liquids and slurries. Retained, reinforced PFA liners withstand even severe process temperature swings to 204°C (400°F) and process pressures from full vacuum to 51 bar (740 psi).

You also get a wide variety of mounting options, line sizes, and configurations.



The Breakthrough Technology for Your Toughest Flow Problems

Foxboro flow expertise stretches from the process industry's first mag flow system in 1954 to DC pulsed mag transmitters in 1983. Today, we are developing even better answers for your flow future.

Only one magnetic flowmeter solves your most challenging flow problems. With AC excitation, the Foxboro MagEXPERTTM IMT96 squelches noise and boosts performance on your worst flows such as slurries, cement, or pulp and paper applications.

The MagEXPERT uses the Foxboro's patented eX-Pulse coil excitation method to create a strong measurement signal, coupled with optimum noise reduction capability and fast speed of response.

The result is a clean, accurate, and reliable measurement where solids or additives generate unacceptably high process signal noise, including chemical additives, slurries, and high-consistency or pulsating flows.

Like most Foxboro flow solutions, MagEXPERT provides online, intelligent diagnostics and help, simple, menu-driven software configuration, compatibility with A/C 2800 flowtube, high accuracy and fast response, plus durability and ease of use.

Our revolutionary MagEXPERT IMT96 flowmeter is the only solution specifically designed for your greatest flow challenges.





Need some help to select the right magnetic flowmeter for your process? Visit www.FlowExpertPro.com for easy sizing and selection.

Magflow Flowmeters







Model	MagPLUS 9500A IMT30A / 31A / 33A	MagPLUS 9600A IMT30A / 31A / 33A
Applications	Water & Wastewater Industry, Power Industry	Sanitary Flowmeter used for Food & Beverage, Pharmaceutical, Cosmetics
Size	1" to 80"; DN25 to DN2000	1/10" to 6"; DN2.5 to DN150
Accuracy	0.5% to IMT30A (above 0.5 m/s) 0.3% ±1 mm/s IMT31A 0.2% ±1 mm/s IMT33A	0.5% to IMT30A (above 0.5 m/s) 0.3% ±1 mm/s IMT31A 0.2% ±1 mm/s IMT33A
Liners	Hard rubber, Polyolefin (PO)	Reinforced PFA
Electrode Material	Hastelloy C, Stainless Steel, Titanium	Hastelloy C and B2, Stainless Steel, Titanium, Tantalum, Platinum, Tantalum-Tungsten
Fittings	EN 1092-1, JIS, ASME B16.5, AWWA	DIN 11850 / 11866, DIN 11851, DIN 11864-2A, DIN 32676, ISO 2037, ISO 2852, SMS 1145, Tri-Clamp
Temperature Range	-5°C to +80°C / +23°F to +176°F	-40°C to +140°C / -40°F to +284°F

Minimum Conductivity	5 μS (water ≥ 20 μS/cm)	5 μS
Communication Protocols	4-20 mA, HART, FF ¹ , Modbus	4-20 mA, HART, FF ¹ , Modbus
Certifications and Approvals	ATEX, IECEx, FM, CSA, NEPSI KTW, ACS, DVGW, NSF 61 and WRAS Drinking Water Approvals	CSA 3-A Sanitary Approval
Specific Features	Virtual Grounding option Continuous device and process diagnostics	Continuous device and process diagnostics
Specifications*	9500A PSS 1-6H4 A IMT30A PSS 1-6H3 A IMT31A PSS 1-6H2 A IMT33A PSS 1-6H1 A	9600A PSS 1-6H5 A IMT30A PSS 1-6H3 A IMT31A PSS 1-6H2 A IMT33A PSS 1-6H1 A







9200A / IMT25	9300A / IMT25
Standard Application in the Process Industry	General Purpose Flowmeter for Chemical and Process Industry
1/2" to 78"; DN15 to DN2000	1/2" to 16"; DN15 to DN400
±0.5% of reading	±0.25% of reading (1/2" to 6") ±0.5% of reading (8" to 16")
Neoprene, Linatex, EPDM Ebonite, PTFE	Retained PFA, PTFE, Polyurethane (PU)
Hastelloy C, Platinum-Iridium, 316L SST, Titanium, Tantalum	316L SST (conical option), Hastelloy C (conical option), Platinum-Iridium, Titanium, Tantalum-Tungsten
ANSI, EN 1092-1, AWWA	ANSI, EN 1092-1
PTFE liner: -20°C to +100°C / -4°F to +212°F EPDM: -10°C to +70°C / +14°F to +158°F Neoprene: 0°C to +70°C / +32°F to +158°F Linatex Rubber: -40°C to +70°C / -40°F to +158°F Ebonite: 0°C to +95°C / -32°F to +203°F	PFA liner (depending on size): -40°C to +180°C / -40°F to +356°F -40°C to +120°C / -40°F to +250°F PTFE liner -40°C to +180°C / -40°F to +356°F Polyurethane liner: -29°C to +71°C / -20°F to +160°F
5 μS	5 μS
4-20 mA, HART	4-20 mA, HART
FM, CSA	FM, CSA
9200A PSS 1-6F10 A IMT25 PSS 1-6F5 A	9300A PSS 1-6F F IMT25 PSS 1-6F5 A

¹ FF = FOUNDATION Fieldbus.

^{*} Please use this term in our search window on www.schneider-electric.com to access more product details.

Magflow Flowmeters (continued)









Model	8000A / IMT25	8300 / IMT25
Applications	General Purpose Wafer Flowmeter for Chemical & Process Industry	Water, Slurries, and Sticky, Abrasive, and Highly Corrosive Processes
Size	1/16" to 6"; DN1.6 to DN150	1/2" to 36"; DN15 to DN900
Accuracy	±0.25% of reading (1/2" to 6") ±0.5% of reading (1/16" to 1/4")	±0.5% of reading
Liners	Ceramic, retained PFA	Neoprene, PTFE, Polyurethane
Electrode Material	316L Stainless Steel (conical option), Hastelloy C (conical option), Platinum-Iridium, Titanium, Tantalum-Tungsten	316L Stainless Steel (conical option), Hastelloy C (conical option), Tantalum-Tungsten, Titanium, Platinum-10% Iridium
Fittings	Wafer (flangeless) Sanitary with Tri-Clamp End Connections	ANSI, EN 1092-1
Temperature Range	Ceramic liner: -40°C to +204°C / -40°F to +400°F PFA liner: -40°C to +180°C / -40°F to +356°F	PTFE liner (depending on size): -40°C to +180°C / -40°F to +356°F -18°C to +82°C / 0°F to +180°F Polyurethane liner: -18°C to +71°C / 0°F to +160°F Neoprene liner: -18°C to +82°C / 0°F to +180°F
Minimum Conductivity	5 μS	5 µS
Communication Protocols	4-20 mA, HART	4-20 mA, HART
Certifications and Approvals	FM, CSA, 3-A Sanitary Approval	FM, CSA
Specific Features		
Specifications*	8000A PSS 1-6F2 A 8000A Sanitary: PSS 1-6F2 C IMT25 PSS 1-6F5 A	8300 PSS 1-6F2 B IMT25 PSS 1-6F5 A

24







2800 / IMT96 MagEXPERT	MAG2
Tough Application Flowmeter for Slurries, Pulp Stock and Non-uniform Solids	2-Wire Flowmeter for Water & Wastewater Applications and Chemical Industry
1/2" to 36"; DN15 to DN900	Wafer body: 1" to 4"; DN25 to DN100 Flanged body: 1/10" to 8"; DN2.5 to DN200
±0.50% of rate (1/2" to 12") ±1.0% of rate (14" to 36")	±0.50% of rate
Neoprene, PTFE, Polyurethane	PFA
316L Stainless Steel(conical option), Hastelloy C (conical option), Platinum-Iridium, Titanium, Tantalum-Tungsten	Hastelloy C-276, Platinum-Iridium, 316L Stainless Steel, Titanium, Tantalum, Nickel Zirconium
ANSI, EN 1092-1, AWWA	ANSI, EN 1092-1, Wafer
PTFE liner (depending on size): -40°C to +180°C / -40°F to +356°F -18°C to +82°C / 0°F to +180°F Polyurethane liner: -18°C to +71°C / 0°F to +160°F Neoprene liner: -18°C to +82°C / 0°F to +180°F	-20°C to +100°C / -4°F to +212°F
2 μS	10 µS
4-20 mA, HART	4-20 mA, HART
FM, CSA	ATEX, FM, CSA, NEPSI
	Loop-Powered, 2-Wire Operation
2800 PSS 1-6B5 A IMT96 PSS 1-6F8 A	MAG2 PSS 1-6G3 A

 $^{^{\}star}$ Please use this term in our search window on www.schneider-electric.com to access more product details.

Vortex Flowmeters

The 84C vortex flowmeter with temperature compensation is the best solution for mass flow measurement of saturated steam or custom liquids, reducing the cost of ownership.



The Industry's Most Popular Vortex Meter Choice

Foxboro's 84 Series intelligent vortex flowmeters are proven to be the best choice for meeting many of the accuracy, dependability, and cost challenges your process can present.

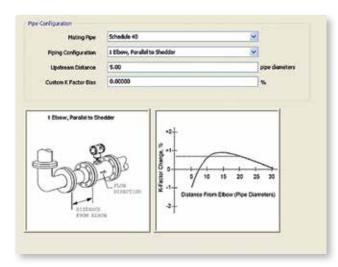
Forget about specifying different models for liquid, gas, and steam measurements. With the Foxboro vortex flowmeter, a single sensor design handles the majority of your measurement needs. And, with the introduction of the 84C having built-in temperature compensation for mass flow of saturated steam or custom liquids, the 84 family of vortex meters provides an even higher value solution for your measurement needs. Therefore, you simplify ordering, reduce inventories, and cut overall costs. Even after years of hard use, you continue to receive predictable, long-term, accurate performance, with a minimum cost of ownership.

Smart, Durable Design

The patented shape of the shedding element has no moving parts to wear out and degrade accuracy.

The 84C, with built-in Pt1000 RTD temperature sensor, provides best-in-class accuracy for compensated mass flow of saturated steam.

Patented "Direct SenseTM" vortex sensing places the sensor in the correct location for the widest rangeability and best low-flow performance. The toughened sensor (backed by a lifetime warranty) stands up to harsh processes, as does the rugged, epoxy-coated housing. An optional isolation manifold will allow you to replace the entire sensor assembly without shutting down your process.







Trending you can customize.



Intelligence in Every Model

All Foxboro intelligent vortex flowmeters possess excellent low flow rate characteristics, wide rangeability, and online diagnostics. They also include a K-factor correction and compensation for piping effects to provide the most accurate measurement possible.

Like many Foxboro instruments, they can be remotely interrogated or configured by your choice of PC software based on FDT/DTM standard or any hand-held terminal using DD files.

A Choice of Versions

Our flanged-body and wafer-body vortex flowmeters measure liquid, gas, or steam at process temperatures up to 430°C (800°F). Our sanitary intelligent vortex flowmeter is 3-A authorized for applications that require crevice-free design to enable inline cleaning.

The 84S sanitary vortex flowmeter is suitable for hygienic applications and CIP cycles.





Searching for a great vortex meter? Look no further than Foxboro. Visit www.FlowExpertPro.com for help with sizing and selection of a vortex flowmeter that meets your liquid, gas, or steam flow measurement needs.

Vortex Flowmeters





Applications Gas, Liquid, or Steam applications (clean single-phase fluid). General purpose flowmeter for virtually any process industry. Chemical, Oil & Gas, Energy Industries, Utilities. Size 3/4* to 12*; DN15 to DN300 1* to 2*; DN25 to DN50 Accuracy ±0.5% of reading in liquids ±1.0% of reading in gas and steam ### 1.0% of reading in gas and steam Flowtube Material 316 or 304 Stainless Steel 316 or 304 Stainless Steel Fittings Flange ANSI RF, ANSI RTJ, EN 1092-1 Temperature Range -20°C to +200°C / 0°F to +400°F +150°C to +430°C / +300°F to +800°F Communication Protocols 4-20 mA, HART 4-20 mA, HART Certifications and Approvals Gas, Liquid, or Steam applications (clean single-phase fluid). Direct replacement for turbine, magnetic flow and onfice meters. Chemical, Oil & Gas, Energy Industries. Bize 3/4* to 12*; DN15 to DN300 1* to 2*; DN25 to DN50 \$\frac{20}{20}\$ of reading in liquids \$\frac{20}{20}\$ of reading in gas and steam Flowtube Material 316 or 304 Stainless Steel 316 or 304 Stainless Steel Male NPT threaded Temperature Range -20°C to +200°C / -4°F to +400°F +150°C to +430°C / +300°F to +800°F ACCURACY -400°C / -40°F to +400°F +150°C to +430°C / +300°F to +800°F ACCURACY -400°C / -4°F to +400°F +150°C to +430°C / -400°F to +800°F ACCURACY -400°C / -4°F to +400°F -20°C to +200°C / -4°F to +400°F -20°C to +200°	
### ##################################	
#1.0% of reading in gas and steam #1.0%	
Fittings Flange ANSI RF, ANSI RTJ, EN 1092-1 Temperature Range -20°C to +200°C / 0°F to +400°F +150°C to +430°C / +300°F to +800°F Communication Protocols 4-20 mA, HART 4-20 mA, HART Certifications and Approvals ATEX, IECEX, FM, CSA, NEPSI Male NPT threaded -20°C to +200°C / -4°F to +400°F +150°C to +200°C / -4°F to +400°F +150°C to +430°C / +300°F to +800°F ATEX, IECEX, FM, CSA, NEPSI ATEX, IECEX, FM, CSA, NEPSI	
ANSI RF, ANSI RTJ, EN 1092-1 Temperature Range -20°C to +200°C / 0°F to +400°F +150°C to +430°C / +300°F to +800°F -20°C to +200°C / -4°F to +400°F +150°C to +430°C / +300°F to +800°F Communication Protocols 4-20 mA, HART 4-20 mA, HART Certifications and Approvals ATEX, IECEX, FM, CSA, NEPSI ATEX, IECEX, FM, CSA, NEPSI	
+150°C to +430°C / +300°F to +800°F +150°C to +430°C / +300°F to +800°F Communication Protocols 4-20 mA, HART 4-20 mA, HART Certifications and Approvals ATEX, IECEx, FM, CSA, NEPSI ATEX, IECEx, FM, CSA, NEPSI	
Certifications and Approvals ATEX, IECEx, FM, CSA, NEPSI ATEX, IECEx, FM, CSA, NEPSI)°F
Specific Features	
Specifications* (Style A) PSS 1-8A3 A PSS 1-8A7 A (Style B) PSS 1-8A7 A	

28







84 W	84S	84C
Liquid, gas, or steam applications (clean single-phase fluid). General purpose flowmeter for virtually any process industry. Chemical, Oil & Gas, Energy Industries, Utilities.	Liquid, gas, or steam applications (clean single-phase fluid). Hygienic design for Food & Beverage and Pharmaceutical sanitary applications. Wide range of temperature and pressure, ideal for CIP/SIP skid application.	Liquid, steam, or gas application (clean single-phase fluid). Utility metering of saturated steam in the process industries with integrated temperature compensation. Low-cost mass meter for liquid. General purpose flowmeter for virtually any process industry.
3/4" to 8"; DN15 to DN200	2" to 3"; DN50 to DN80	3/4" to 12"; DN15 to DN300
±0.5% of reading in liquids ±1.0% of reading in gas and steam	$\pm 0.5\%$ of reading in liquids $\pm 1.0\%$ of reading in gas and steam	±0.5% of reading in liquids ±1.0% of reading in gas and steam Mass flow rate accuracy of ±1.4% of reading in saturated steam
316 Stainless Steel or Nickel alloy CW2M (equivalent to Hastelloy C-4C)	316 Stainless Steel tube and 316L Stainless Steel shedder bar	316 or 304 Stainless Steel
Wafer (flangeless) Centering for ANSI Class 150, 300, 600 and Metric PN 63, PN 100; Centering for Metric PN 16 and PN 40; Centering for ANSI Class 600; Centering for Metric PN 16; Centering for Metric PN 40 Wafer (flangeless) Centering for ANSI Class 150, 300, 600 Centering for Metric PN 16, 40, 63, 100	3-A I-line coupling mates with Cherry Burrell 15 WI, SI (DIN 11851) coupling with external knuckle thread, per DIN 405, Part 1; RJT coupling per BS 1864, with external Whitworth thread, 6 TPI; 3-A Tri-clamp type quick-disconnect ferrule, mates with Tri-Clover 14 WMP or equivalent; ISS (ISO 2853) coupling with external Trapezoidal thread, 8 TPI	Flange ANSI RF, ANSI RTJ, EN 1092-1 Wafer Centering for ANSI Class 150, 300, 600 Centering for Metric PN 16, 40, 63, 100
-20°C to +200°C / 0°F to +400°F +200°C to +430°C / +400°F to +800°F	-18°C to +177°C / 0°F to +350°F	-20°C to +200°C / 0°F to +400°F +150°C to +260°C / +300°F to +500°F
4-20 mA, HART	4-20 mA, HART	4-20 mA, HART
ATEX, IECEx, FM, CSA, NEPSI	ATEX, IECEx, FM, CSA, NEPSI 3-A Sanitary certification, approved with no cracks or crevices wetted-parts	ATEX, IECEx, CSA, INMETRO, EAC
		Temperature compensated Vortex
PSS 1-8A3 A	PSS 1-8A5 A	PSS 1-8A8 A

 $^{^{\}star} \ \text{Please use this term in our search window on www.schneider-electric.com to access more product details.}$

Coriolis Mass Flowmeters

With single-path construction, our CFS10 flowtubes provide obstruction-free flow-through and positive cleaning. Clogging is virtually eliminated. The no-splitter design means process fluid is never damaged.

The Meter for Your Critical Process Flows

Foxboro's Coriolis flow transmitters handle measurements that cause other Coriolis meters to fail. They overcome problems associated with entrained gases, empty tube conditions, or flash-prone fluids and fully realize the promise of Coriolis measurement to achieve high accuracy, eliminate downtime, avoid workarounds, and keep profits flowing.

These Coriolis mass flowmeters comprise Foxboro CFT51 mass flow transmitters in conjunction with CFS mass flowtubes. They deliver highly accurate, direct measurement of mass flow, density, and temperature as well as total mass, volume flow, and concentration of mixtures (BRIX, baume, alcohol, and even customs). They are your meters of choice to measure the mass flow of conventional liquids — plus non-Newtonian fluids, viscous, abrasive, shear-sensitive fluids, slurries, and liquefied gases.

Our clean-in-place flowtube construction makes sanitary applications a specialty. Where competitive designs bend, Foxboro Coriolis flowtubes give just a slight twist. You get added insurance against metal fatique.

CFS10: Single-path flow system available in sizes 1/8" to 2"

CFS20: Dual-path system available to 3"

CFS25: Lower cost, inline design flowtube for more general process applications available in sizes 1/5 to 3"

The Meter That Bursts the Entrained Air Bubble

oxbore

There is one application type even the best Coriolis meters have trouble handling: fluids with entrained air bubbles. Even the smallest bubbles in the process fluid can seriously interrupt or even stall your measurement.

Finally, there is a Foxboro solution for even this formerly intractable difficulty. The CFT51 digital Coriolis mass flow transmitter bursts the entrained air bubble problem forever.







First to Find the Fix

The CFT51 solves the problem as nothing has done before. Foxboro's patented software-based system prevents the erratic liquid/gas flowtube vibrations that cause measurement failures, by maintaining a digitally precise process flow measurement — while simultaneously retuning the drive of the Coriolis flowtube every halfcycle of the drive frequency.

This completely eliminates air-induced interruptions or stoppages during two-phase events. You can measure from liquid to gas back to liquid and everything in between. This allows batch operations from an empty tube to a full tube, back to an empty tube, without ever waiting for a full flowtube. Result: no lost product or below-spec batches.

The CFT51 offers superior response times — better than ten times faster than other mass meters. It is ideal for small batches as well as small-volume proving. Nothing else on the market can successfully tackle these challenging applications. For cheese making, pulp & paper coatings, foaming fluids, tanker truck/railcar unloading, and more, turn to the astonishing CFT51 mass flow transmitter.

A Complete Net Oil Solution

Finally, when combined with an industry-leading flow computer, Foxboro Coriolis flowmeters offer a complete solution for liquid net oil measurement: NOCT60A. The NOCT60A Net Oil Coriolis Transmitter integrates digital Coriolis technology with Realflo® flow computation software and PLC-style logic to provide an all-in-one device for streamlined separation and allocation measurement, with auditable flow history data for regulatory compliance. It is the ideal solution for measurement from a 2-phase or 3-phase separator in upstream Oil & Gas applications. See PSS 1-2B6 A* for more details.

Our amazing CFT51: it handles the bubbles that can stop a conventional mass flowmeter in its tracks.





Visit www.FlowExpertPro.com to help with sizing and selection of this and other Foxboro meters.

* Please use this term in our search window on www.schneider-electric.com to access more product details.

Coriolis Flowmeters





Model		CFT51 / CFS10	
Applications		Mass Flow, Volume Flow, Density, and Temperature measurements of Liquids & Gases. 2-Component concentration measurement. Best 2-Phase continuous measurement capability — Applications in Food & Beverage, Pharmaceuticals, Chemical, Power, Oil & Gas Industries. Custody transfer applications also.	
Size		1/8" to 2"; DN3 to DN50	
Accuracy	Liquid	±0.10% of flow rate plus flowtube zero instability	
	Gas	±0.50% of flowrate plus flowtube zero instability	
	Density	±0.0005 g/cc or better	
Flowtube Material		AISI Type 316L Stainless Steel, Nickel alloy equivalent to Hastelloy C-22	
Fittings		ANSI, EN 1092-1, DIN 11851, BS4504, Tri-Clamp, Threaded ANSI B2.1	
Temperature Range		-200°C to +180°C / -328°F to +356°F	
Communication Protocols		HART, Modbus	
Certifications and Approvals		ATEX, IECEx, FM, CSA 3-A Sanitary approval	
Specific Features		Custody transfer (NTEP / Industry Canada) Concentration measurement (Brix, Baume, %Solute, Proof, Custom)	
Specifications*		CFT51 PSS 1-2B7 C CFS10 PSS 1-2B1 A	









CFT51 / CFS20	CFT51 / CFS25
Mass Flow, Volume Flow, Density, and Temperature measurements of Liquids & Gases. 2-Component Concentration measurement. Best 2-Phase continuous measurement capability — Applications in Food & Beverage, Pharmaceuticals, Chemical, Power, Oil & Gas Industries. Custody transfer applications also.	Mass Flow, Volume Flow, Density, and Temperature measurements of Liquids & Gases. 2-Component Concentration measurement. Applications in Power, Chemical, Oil & Gas Industries.
1.5" to 3"; DN40 to DN80	1/2" to 3"; DN15 to DN80
±0.10% of flow rate plus flowtube zero instability	±0.10% of flow rate plus flowtube zero instability
±0.50% of flowrate plus flowtube zero instability	±0.50% of flowrate plus flowtube zero instability
±0.0005 g/cc or better	±0.0005 g/cc or better
AISI Type 316L Stainless Steel, Nickel alloy equivalent to Hastelloy C-22	AISI Type 316L Stainless Steel
ANSI, EN 1092-1, BS4504, Tri-Clamp, Threaded DIN	ANSI B16.5, DIN EN 1092-1, Female thread BSPP, Female thread
-200°C to +180°C / -328°F to +356°F	-60°C to +150°C / -76°F to +302°F
HART, Modbus	HART, Modbus
ATEX, IECEx, FM, CSA 3-A Sanitary approval	ATEX, IECEx, FM, CSA
Custody transfer (NTEP / Industry Canada) Concentration measurement (Brix, Baume, %Solute, Proof, Custom)	Concentration measurement (Brix, Baume, %Solute, Proof, Custom)
CFT51 PSS 1-2B7 C CFS20 PSS 1-2B1 A	CFT51 PSS 1-2B7 C CFS25 PSS 1-2B3 A

^{*} Please use this term in our search window on www.schneider-electric.com to access more product details.

Flow Technologies





Model	Coriolis	Magnetic	
Technology			
Type of Measurement	Linear mass flow measurement Density measurement	Linear volumetric flow measurement	
Liquids			
Clean Liquid	Good	Good	
Dirty Liquid	Good	Good	
Corrosive Liquid	Limited	Good	
Low Conductivity Liquid <5 μS	Good	No	
High Viscosity	Good	Good	
Gas			
Clean Gas	Good	No	
Dirty / Corrosive Gas	Limited	No	
Steam	No	No	
Special Applications			
High Temperature	Limited	Limited	
Low Temperature	Good	No	
Low Velocity	Good	Good	
Abrasive Slurries	Limited	Good	
Fibrous Slurries	Good	Good	
Dual-phase / Emulsion	Good	Limited	
Specifications			
Accuracy	0.1% to 2%	0.2% to 2%	





Vortex		dP	
	umetric flow measurement measurement for steam s	Square root volumetric flow measurement	
Good		Good	
Limited		Limited	
Limited		Limited	
Good		Good	
No		No	
Good		Good	
Limited		Limited	
Good		Good	
Good		Limited	
Limited		Limited	
No		No	
0.5% to 19 1.4% for s	% aturated steam mass flow	0.5% to 3%	

Process Analytical Product Portfolio

pH and ORP Sensors



Electrodeless and Flowthrough Conductivity Sensors







871FT Sanitary





Contacting Conductivity Sensors







Analyzers and Transmitters





Process Analytical

Analyze or control the pH, oxidation-reduction potential (ORP), conductivity, or resistivity of your process with exceptional analytical solutions such as our 875 Series analyzer.

The Process Analytical Experts

Bring us your toughest analytical measurement challenges. We have the intelligent Foxboro analyzers, transmitters, sensors, and solutions you need.

Our analytical history displays an entire galaxy of significant technical firsts. Any survey would include our multi-measurement intelligent transmitters, flow-through conductivity sensors, dissolved oxygen sensor diagnostics, and more. Our unique, long-lived DolpHin sensors are currently revolutionizing pH measurement.

Today, we supply more than just quality instrumentation. Our expert application specialists tackle challenges from feasibility studies for new processes to fine-tuning your existing application.

The Ultimate Analyzer Solution

Our 875 Series intelligent analyzer is the perfect platform for all your analysis needs.

Call on it for accurate, flexible measurement of variables from contacting conductivity and resistivity to pH/ORP and electrodeless conductivity.







No analyzer on today's market is easier to use. All 875 Series models are packed with useful features, from history logs with up to 100 time- and date-stamped events to complete sensor and analyzer diagnostics.

The 875PH analyzer provides auto-buffer recognition for flawless pH calibrations. The 875EC model offers a host of pre-programmed chemical concentration ranges and corresponding temperature compensations. The 875EC model offers application switching and storage of up to three sets of application configurations that include custom curve sets.

Every 875 model has all the advantages you require in an analyzer. It furnishes ultimate speed and simplicity in installation, configuration, calibration, and operation. You get a large, backlit LCD; on-screen help with intuitive menus; field or panel-mounting; and easy wiring access. Plus a host of additional features tailored to your industry or application.

This analyzer is line-powered and certified for Class I, Division 2 environments.

The Ease-of-Use Transmitter Standard

The Foxboro 876 intelligent two-wire transmitter shares many of the 875's advantages. It has become an industry standard, offering the same balance of built-in capabilities, such as advanced sensor diagnostics, with ease of use, including self-prompting menu trees and PC-based configuration.

The 876 is loop-powered, yielding lower wiring costs. This transmitter is also intrinsically safe and certified for Class I, Division 1 areas.

For the lower wiring costs of a loop-powered instrument, turn to our popular 876 transmitter.



Process Analytical

Sensor design, selection, installation, and maintenance are critically important to the success of an analytical measurement. Foxboro products and expertise can help you achieve your desired results.

The Sensors You Seek

We offer the widest array of innovative sensor technologies, materials, sizes, and geometries in the business. From ultrapure water to the most aggressive acids and bases, we can handle your process solution. Among our offerings: Foxboro electrodeless conductivity, pH/ORP/ISE, flow-through conductivity, contacting conductivity/ resistivity, and dissolved oxygen sensors. Rely on Foxboro sensors to solve your most challenging applications. Our breadth of line drastically simplifies your requirements for installation, calibration, accessibility, troubleshooting, and maintenance.

The Right Fit for Every Application

Foxboro sensors provide the specific advantages for each required application:

- For pure and ultrapure water measurement, our 871CR sensors supply the highest possible accuracy.
- For aggressive chemicals or industries requiring unbroken process lines, our flowthrough 871FT sensors offer an innovative, noninvasive conductivity solution.
- For pH measurement in aggressive chemical solutions, our DolpHin reference technology with internal Nafion ion barrier protects the external junction from fouling and reduces maintenance.
- For measurement of dissolved oxygen, with regular maintenance our tough, rebuildable 871DO sensors can last several years, even in the most challenging applications.

Simplify the calibration of any Foxboro electrodeless conductivity sensor loop by using our high-precision EP485 resistance calibration plugs. Precision calibration... in a shirt-pocket tool!

The pH Benchmark

Our PH10 DolpHin sensor line has revolutionized the field. With remarkable longevity in the harshest environments, plus outstanding ease of use in any application, DolpHin has become the industry standard for pH/ORP sensors. DolpHin technology is also available in our 871PH rebuildable sensors and 12 mm PH12 sensors.

Twice the Life

DolpHin sensors remain extremely accurate for double the service life of competitive sensors in high-temperature and temperature cycling applications up to 121°C (250°F).

This unheard-of stability in the harshest process environments is due in part to our DolpHin sensors' unique pH glass formulation. A flat glass design offers self-cleaning for longer service life. A domed glass version operates longer and more accurately at high temperatures.

The 12 mm pH Standard

The new Foxboro PH12 Series includes the process industry's first PEEK bodied sensor; making it the most durable 12 mm pH sensor available anywhere. It is available with a flat membrane sensing electrode and no metallic wetted parts. Its nonmetallic solution ground is a standard feature, allowing for sensor diagnostics in a cost-effective platform.

Smart pH Sensor

The latest offering from Foxboro is the new PH10-S Smart (coupled with the new 876-S transmitter) providing customers with a robust solution for their pH measurements. The new sensor has internal, digital electronics and carries sensor ID, calibration parameters, and diagnostic history in its non-volatile memory. Calibrations are easier, faster, and more reliable since they can be accomplished in an instrument shop environment.



Analytical pH and ORP Sensors








Model	PH10 DolpHin, Analog	PH10 DolpHin, Smart	ORP10 DolpHin
Sensor Type	рН	рН	ORP
pH Range	0 to 14	0 to 14	N/A
Maximum Temperature	121°C / 250°F	121°C / 250°F	121°C / 250°F
Installation Type	Universal slip fit, submersion, inline, retractable	Universal slip fit, submersion, inline, retractable	Universal slip fit, submersion, inline, retractable
Electrode Type	Domed or flat	Domed or flat	Flat
Maintenance Type	Disposable	Disposable	Disposable
Integral Electronics	Yes, preamp	Yes, analog to digital circuit	Yes, preamp
Features	High performance	HIgh performance, digital output, stores calibration and other data	High performance
Specifications*	PSS 6-1C3 A	PSS 6-1C3 A	PSS 6-1C3 A
Data Sheet*	FD-DS-A-009	FD-DS-A-001	FD-DS-A-009





Proprietary pH glass formulations used in all of our pH sensors provide superior performance in challenging applications.

42









PH12	871A	871PH	EP462A
pH, ORP	pH, ORP	pH, ORP	pH low conductivity
0 to 14	2 to 12	0 to 14	0 to 14
140°C / 284°F	85°C / 180°F	121°C / 250°F	100°C / 212°F
PG13 connection to accessories, inline, retractable	Submersion, inline, retractable	Submersion, inline, retractable	Twist-lock, submersion, inline
Domed or flat	Flat	Selectable	Domed
Disposable	Disposable	Rebuildable	Disposable
No	Yes, preamp	Yes, preamp	No
12 mm form factor, available lengths 120 mm to 425 mm	Totally flat sensing surface	Small, inexpensive plug-in electrodes	Stable measurements in high-purity water
PSS 6-1C5 A	PSS 6-1C2 B	PSS 6-1C2 A	PSS 6-1C6 A
FD-DS-A-007		FD-DS-A-008	

^{*} Please use this term in our search window on www.schneider-electric.com to access more product details.



Analytical Electrodeless and Flowthrough Conductivity Sensors













				V		
Model	871EC	EP307B	EP307G	871FT	EP402	FT10
Sensor Type	Small and large bore	Barrel geometry	Borosilicate glass	Flowthrough	Flowthrough	Flowthrough
Intallation Type	Invasive, Insertion, Immersion, Retractable	Invasive, Insertion, Immersion, Retractable	Invasive, Insertion, Submersion	Non-invasive, Inline, Sanitary Tri-clamp, Industrial	Non-invasive, Inline, Threaded, Flange	Non-invasive, Inline Flaretek tube, NSP300 tube
Line Size	3" min / DN80	3" min / DN80	3" min / DN80	0.5" to 4" / DN15 to DN100	3/32" to 5/8" / 2.4 to 15.9 mm	1/2", 3/4" and 1" / DN15, DN20, DN25
Calibrate Inline	No	No	No	Yes	Yes	Yes
All Thermoplastic	Yes	Yes	No	No	No	Yes
Specifications*	PSS 6-3C4 A			PSS 6-3Q1 A		PSS 6-3Q1 B
Data Sheet*		FD-DS-A-013	FD-DS-A-018		FD-DS-A-003	FD-DS-A-014
Calibration Plug	Patented Calibra	ation Plugs are acc	cessories to the co	nductivity sensors in	the above matrix.	Versions of these

Accessory

plugs are available for all sensors except EP402. Calibration plugs contain a precision resistor to simulate a conductivity value. They optionally contain a second resistor to simulate temperature. Much easier to use than decade boxes or wet solutions, these plugs are truly a shirt pocket calibration tool with superb accuracy and repeatability. When coupled with the 871FT or FT10 sensor, they help facilitate an inline calibration without the need to remove the sensor from the process.







Superior electrodeless conductivity sensor technology, coupled with unique calibration plugs, dramatically reduce your cost of ownership.

^{*} Please use this term in our search window on www.schneider-electric.com to access more product details.

Analytical Contacting Conductivity and Resistivity Sensors





		1490
Model	871CR	871CC
Mounting	Insertion, Immersion, Retractable	Insertion, Immersion, Retractable
Installation Type	Universal slip fit	Fixed installation type dictated by model code selection
Temperature Compensation	1,000 ohm 3-wire platinum RTD	100 ohm 2-wire platinum RTD or 100 kohm 2-wire thermistor
Accuracy	0.1% of 0.1 cm ⁻¹ cell factor	2% of 0.1 cm ⁻¹ cell factor
Insertion Lengths	Model code selectable	Fixed length
Specifications*	PSS 6-3C2 B	PSS 6-3C2 A

^{*} Please use this term in our search window on www.schneider-electric.com to access more product details.



For measurement of pure and ultrapure water, Foxboro contacting conductivity sensors provide highly accurate cell constants and temperature sensors. Users in semiconductor, power generation, beverage, and other industries rely on Foxboro sensors for control of their critical water purity applications.

Analytical Transmitters





Model	875PH	876PH
Measurements	pH, ORP, ISE	pH, ORP, ISE, Combination pH/ORP ¹
2- or 4-wire	4-wire	2-wire
Power	V ac³, 24 V dc	12.8 to 42 V dc
Menu-Driven with Help Text	Yes	Yes
Inputs	1 Sensor, 1 Temp, pH/ORP	1 Sensor, 1 Temp, Combination pH/ORP ²
Alarms	2	0
Certifications and Approvals	Class 1, Div 2 Non-incendive	Class 1, Div 1 and 2 Intrinsically safe
Output	Dual 4-20 mA, HART	4-20 mA, HART
Multi-application		
Custom Curve		
Specifications*	PSS 6-1A1 E	PSS 6-1A4 A
Data Sheet*	FD-DS-A-016	FD-DS-A-005 FD-DS-A-001 (Smart)





Our analyzers provide menu selections for most common chemical concentration applications, and our long history in analytical measurements provides a knowledge base that can greatly assist in specifying the correct sensor for the job.

46









875EC	876EC	875CR	876CR
Conductivity, Concentration	Conductivity, Concentration	Conductivity and Resistivity	Conductivity and Resistivity
4-wire	2-wire	4-wire	2-wire
V ac³, 24 V dc	14.7 to 42 V dc	V ac³, 24 V dc	12.8 to 42 V dc
Yes	Yes	Yes	Yes
1 Sensor, 1 Temp	1 Sensor, 1 Temp	2 Sensor, 2 Temp	1 Sensor, 1 Temp
2	0	2	0
Class 1, Div 2 Non-incendive	Class 1, Div 1 and 2 Intrinsically safe	Class 1, Div 2 Non-incendive	Class 1, Div 1 and 2 Intrinsically safe
Dual 4-20 mA, HART	4-20 mA, HART	Dual 4-20 mA, HART	4-20 mA, HART
Yes	Yes	Yes	Yes
Multiple, auto-switching	Multiple, auto-switching	Multiple, auto-switching	Multiple auto-switching
PSS 6-3N1 C	PSS 6-3N3 A	PSS 6-3A1 B	PSS 6-3A2 A
FD-DS-A-012	FD-DS-A-006	FD-DS-A-011	FD-DS-A-004


- $^{\star} \ \text{Please use this term in our search window on www.schneider-electric.com to access more product details.}$
- ¹ S Smart version available in pH only.
- ² S Smart version available in pH only and one Smart pH sensor input.
- ³ See PSS for AC voltage selections.







Temperature Product Portfolio



Temperature Measurements

With Foxboro RTT15, RTT15S, and RTT80 temperature transmitters, you choose the intelligence level you need, as well as multiple configuration options.



Total Solution

Foxboro by Schneider Electric is a total solution provider for industrial process temperature measurements. With three families of intelligent temperature transmitters and broad selections of sensors and thermowells, accurate and reliable measurements over a wide range of temperatures can be ensured in the harshest of environments. Inputs from Resistance Temperature Detectors (RTDs), Thermocouples (TCs), ohm, or mV sources are converted by Foxboro RTT15, RTT15S, and RTT80 transmitters into scaled analog and digital outputs.

Full Customization

Transmitters can be integrated with sensors and thermowells at the Foxboro factory and arrive at the measurement site configured with the desired output selections, temperature units, lower and upper range limits, and other configurable parameters.



Temperature Measurements

RTT15S with optical buttons is operable through the glass cover of its explosion-proof housing.



RTT80 has advanced features such as hot backup, sensor drift and corrosion detection, and SIL safety certification.



RTT15 offers both Profibus digital communications and FOUNDATION Fieldbus.



Transmitters

Foxboro's three families of temperature transmitters offer a differentiated selection of features to satisfy a wide variety of industrial process applications. Intrinsically safe, explosion-proof, and flame-proof agency certifications enable installation in the most hazardous locations.

Sensors and Thermowells

Highly accurate platinum RTDs and a variety of TCs covering wide temperature ranges can be combined with threaded, welded, flanged, or sanitary thermowells and integrated with any of Foxboro's transmitters or connection heads for remote deployment in compliance with hazardous location requirements.



Temperature Transmitters







		200	
Model	RTT15	RTT15S	RTT80
Output	FOUNDATION Fieldbus and Profibus	4-20 mA and HART	4-20 mA, HART and FOUNDATION Fieldbus
Input Types	RTD, TC, ohm, or mV	RTD, TC, ohm, or mV	RTD, TC, ohm, or mV
Housing Options	DIN module only, connection head or universal with optional explosion-proof rating	DIN module only or universal with optional explosion-proof rating	DIN module only, universal or dual compartment with optional explosion- proof rating
Display Options	No display	Optional red or white backlit with optional optical configuration buttons	Optional LCD
Factory-Mounted Thermowells and Sensors	Yes	Yes	Yes
Configuration Options	Custom factory, DTM, or Handheld (Profibus through host system)	Optical button display, custom factory, DTM, Handheld	Custom factory, DTM, or Handheld
Digital Accuracy	Pt100 ±0.1°C TC (K) ±0.5°C	Pt100 ±0.1°C TC (K) ±0.5°C	Pt100 ±0.14°C TC (K) ±0.32°C
A/D Accuracy (% of Span)	0.05	0.05	0.03
Dual-Channel Capability	Dual 2-wire RTD, TC; average, difference, hot backup	Dual 2-wire RTD, TC; average or difference	Dual 2- or 3-wire RTD, dual TC, TC/2- or 3-wire RTD; average, difference, switching, hot backup
Diagnostics	Sensor broken or shorted	Sensor broken or shorted	Sensor broken or shorted, drift detection, sensor corrosion
SIL2 Certifications	No	No	Yes
Certifications and Approvals	FM, CSA, ATEX, IECEX	FM, CSA, ATEX, IECEx, NEPSI, INMETRO	FM, CSA, ATEX, IECEx
Specifications*	PSS 2A-1F5 A	PSS 2A-1F5 B	PSS 2A-1F8 B

 $^{^{\}star}$ Please use this term in our search window on www.schneider-electric.com to access more product details.

Temperature Sensors and Thermowells







PR and PRMTA Series RTD¹ Sensors	MT and PRMTA Series TC ² Sensors	Thermowells
Highest accuracy (±0.13°C / ±0.23°F)	Wide temperature ranges (-270°C to +1300°C / -454°F to +2372°F)	TT Series Thread: 1/2", 3/4" or 1" NPT
Platinum elements with 2-, 3-, or 4-wires	Types E, J, K, N, and T	TF Series Flanged: ANSI Class 150, 300 or 600
Custom linearization (Callendar van Dusen)	Lengths up to 914 mm (36") standard with custom longer lenghts	TW Series Welded: 1.05" and 1.315" OD for 3/4" and 1" pipe socket weld
Lengths up to 914 mm (36") standard with custom longer lengths	316 Stainless Steel or Nickel alloy sheaths	TS Series Sanitary: 3/4", 1", 1-1/2", 2", and 4" Tri-Clamp
316 Stainless Steel or Nickel alloy sheaths	Welded connection or spring-loaded for thermowell mount	Straight, tapered, and stepped shanks available
Welded connection or spring-loaded for thermowell mount	MT Series Available in connection head for remote deployment	Lengths up to 914 mm (36") standard with custom longer lengths
PR Series available in connection head for remote deployment	MT Series* PSS 1-1B6 A	316 Stainless Steel standard or other materials by request
PR Series* PSS 1-1B1 A PRMTA Series* PSS 3-3E1 A	PRMTA Series* PSS 3-3E1 A	T Series* PSS 3-3D1 A

^{*} Please use this term in our search window on www.schneider-electric.com to access more product details.

1 Resistance Temperature Detectors
2 Thermocouples



Level Product Portfolio

LevelWave and LevelStar Series





Level, Density and Interface Measurements

The Right Measurements on the Level

We apply superior Foxboro technology and experience to continuously measure the level, interface, or density of liquids in industrial processes. Based on the proven Archimedes buoyancy principle and utilizing no moving parts, our level transmitters are rugged and extremely reliable, requiring virtually no maintenance.

They also supply precise measurements, even at extreme process temperatures from -196°C to +500°C (-320°F to +930°F) and pressures from vacuum to 500 bar.

Our loop-powered buoyancy transmitters offer HART and FOUNDATION Fieldbus communication. Plus LCDs and push buttons for easy calibration. Their process-wetted materials are available in steel, stainless steel, inconel, Duplex, or Hastelloy C. To withstand your challenging process environment, they are FM/ATEX rated explosion-proof and intrinsically safe, approved for SIL2 applications with a proof-test interval up to 5 years.

Our Level Transmitter Family

The 244LD LevelStar Buoyancy transmitter is the flagship product for the range of buoyancy transmitters offered. Its rugged design for extreme process temperatures makes it a top choice for all industrial process level measurements.

The 244LVP is a value-based solution for all industry applications, due to a robust, modular design, wherein reliability is equally as important as durability and accuracy.

The 167LP Pneumatic transmitter is used for measuring level, interface, or density of liquids. The transmitter converts the lifting force of the displacer body to an analog pneumatic output. Ideal for extreme process level measurements.



Call on one reliable level

transmitter family for all

your measuring ranges and

applications.





LevelStar Sandwich- and Flange-Mounted Versions



Model	244LD LevelStar
Type / Design	Sandwich Mounted
Measurements	Level, Interface, Density
Size	DN70 / 80 / 100 ANSI 3" / 4"
Accuracy	±0.2% at Level, Density, and Interface measurement. Increased accuracy with customized adjustments.
Pressure Range	Full vacuum up to 500 bar / 7,250 psi
Process Temperature Range	-196°C to +500°C (-320°F to +932°F)
Ambient Temperature Range	-50°C to +85°C (-58°F to +185°F)
Measuring Range	Up to 50 m / 165'
Body Material ¹	316L Stainless Steel, 321, Duplex Inconel® 625, 825 Carbon Steel Hastelloy C
Housing Material	Aluminum & Stainless Steel
Certifications and Approvals	ATEX ia / d, FM, CSA, GOST-R, NEPSI, INMETRO SIL2, NACE
Communication Protocols	HART, FOUNDATION Fieldbus
Protection Category	IP66
Accessories	Heating / Cooling
Specifications*	PSS EML0171 G

58





_	
244LVP LevelStar	167LP LevelStar
Flange Mounted	Sandwich Mounted
Level, Interface, Density	Level, Interface, Density
DN50 / 80 / 100 ANSI 2" / 3" / 4"	DN80 / 100 ANSI 3" / 4"
±0.2 % at Level, Density, and Interface measurement. Increased accuracy with customized adjustments.	Relative error <1%
Full vacuum up to 150 bar / 2,175 psi	Full vacuum up to 250 bar / 3,625 psi
-50°C to +150°C (-58°F to +302°F)	-196°C to +500°C (-320°F to +932°F)
-50°C to +70°C (-50°F to +158°F)	-50°C to +90°C (-58°F to +194°F)
Up to 12 m / 40'	Up to 50 m / 165'
316L Stainless Steel / 316Ti	316 Stainless Steel Carbon Steel Hastelloy C
Aluminum & Stainless Steel	Aluminum
ATEX ia / d, FM, CSA, GOST-R, NEPSI, INMETRO SIL2, NACE	ATEX ia / d NACE
HART, FOUNDATION Fieldbus	Pneumatic
IP66	IP55 / IP65
On Request	Heating / Cooling
PSS EML1710 G	PSS EML0110 A

¹ Others on Request.

 $^{^{\}star} \ \mathsf{Please} \ \mathsf{use} \ \mathsf{this} \ \mathsf{term} \ \mathsf{in} \ \mathsf{our} \ \mathsf{search} \ \mathsf{window} \ \mathsf{on} \ \mathsf{www.schneider-electric.com} \ \mathsf{to} \ \mathsf{access} \ \mathsf{more} \ \mathsf{product} \ \mathsf{details}.$



LevelWave Radar

Description

LevelWave Series Models LR01 and LG01 Radar level measurement devices offer accurate reliable level measurement for the widest choice of installation and applications.

The LevelWave Radar Series is state-of-the-art measurement technology combined with robust and durable instrumentation. Each device has a unique 360-degree rotation, which allows for side or top mounting as standard, making it much simpler to fit into an existing space. For greater ease, all LevelWave instruments feature a user-friendly external display, offering easy, intuitive configuration for a new operator. For further effortless operation for busy engineers, there is an option for full digital remote electronics up to a distance of 100 meters.

LG01 and LR01 LevelWave Radar Series



Benefit

The Foxboro LG01 LevelWave Guided Wave Radar transmitter is designed to perform continuous level measurement in a wide range of industries and applications. A modular design of housing and sensor ensures suitability for a variety of mounting positions and applications. It's a universal measurement device for liquids and solids.

With Quick Noise Scanning to reduce false reflections, the LG01 Guided Wave Radar can be used for liquid level measurement in process tanks for various chemical products as well as liquid and solid volume measurement for storage tanks.

The Foxboro LR01 Continuous Wave Free Space Radar incorporates a modular design of housing and antenna that ensures suitability for a variety of mounting positions and applications. The Empty-Tank Spectrum filter allows for measurements with fixed or moving parts in tank. It is ideally designed for measurement of liquids, pastes, and slurries in storage and process tanks as well as water and wastewater applications.

Radar vs. LevelStar Displacer

Foxboro Field Devices offer more than radar level meters. Foxboro Field Devices offer different product solutions for level, density, and interface measurement. For each application requirement there are dedicated solutions available from Foxboro. Use this table to assist you with selecting the best product for your needs.







Model	Free-Space Radar LR01	Guided Wave Radar LG01	Displacer 244LD
Parameters			
Density	No	No	Good
Interface (emulsion layer)	No	No	Good
Very Low Dielectric Constant	No	Suitable ¹	Good
Multipurpose Tanks	Good	Good	Suitable ¹
Tank with Built-In Components	Suitable ¹	Suitable ¹	Suitable ¹
Dished Vessel / Tank End	Suitable ¹	Good	Good
Strong Moving Media	Good	Suitable ¹	Suitable ¹
Steam Generation	No	No	Good
Media with Foam / Boiling Surface	No	Suitable ¹	Good
Pressure >40 Bar	No	No	Good
Direct Measurement Inside the Tank	Good	Good	Good
Non-Contact Measurement	Good	No	No
Temperature >+250°C (482°F)	No	Suitable ¹	Good
Temperature <-50°C (-58°F)	Good	No	Good
Specifications*	PSS EML3020 A	PSS EML3010 A	PSS EML0710 G

¹ Under certain conditions.

^{*} Please use this term in our search window on www.schneider-electric.com to access more product details.



With the LevelWave Series, different tanks can be managed through remote electronics option for a distance of up to 100 m / 328'.



The LevelWave Series has a broad accessory portfolio such as stainless steel weather protection to ensure operation in all extremes of temperature and weather conditions.

LevelWave Radar Series

Here is a quick breakdown of the most commonly used process parameters to help you select which product suits your application best.





Model	Free-Space Radar LR01	Guided Wave Radar LG01
Process Parameters		
Measuring Range ≤30 m; ≤98.43'	Good	Good
Measuring Range ≤40 m; ≤131.23'	No	Good
Storage Tanks	Good	Good
Still Well / Reference Chambers	Suitable ¹	Good
Complex Process Tanks (e.g., with agitators)	Suitable ¹	Good
Pressure ≤40 barg; ≤580 psig	Good	Good
Process Connection Temperature ≤+250°C; ≤+482°F	Good	Good
Process Connection Temperature ≤+300°C; ≤+572°F	No	Good
2-wire Technology	Good	Good
Profibus PA / FOUNDATION Fieldbus	Good	Good
ATEX, FM, IECEx and Other Approvals	Good	Good
SIL2	Good	Good
Specifications*	PSS EML3020 A	PSS EML3010 A

¹ Under certain conditions.



For superior performance in petrochemical and oil & gas applications. The 244LD LevelStar comes with a wear-free design for rough conditions.



The LR01 is used in the food & beverage industry. Non-contact with the process so no EHEDG or 3-A sanitary certificate needed.

^{*} Please use this term in our search window on www.schneider-electric.com to access more product details.

LevelWave Radar Series



Model	LR01 Free-Space Radar
Frequency	X-band (10 GHz)
Technology	Frequency Modulated Continuous Wave (FMCW)
Media	Liquids, Pastes and Slurries
Calibrated Accuracy	±5 mm (±0.2")
Pressure Range	40 bar / 580 psi
Process Temperature Range	-60°C to +250°C (-76°F to +482°F)
Ambient Temperature Range	-40°C to +80°C (-40°F to +176°F)
Measuring Range	30 m / 100'
Material (Probe/Antenna)	Stainless Steel, PP, PTFE
Housing Material	Aluminum, Stainless Steel
Remote Version	Up to 100 m / 328'
Certifications and Approvals	ATEX, IECEx, FM, CSA, NEPSI, SIL, NACE
Communication Protocols	HART, FOUNDATION Fieldbus, Profibus PA
Process Connections ¹	ANSI, EN / DIN, JIS, NPT-Thread
Protection Category	IP66 / 67
Accessories	Heating / Cooling, Weather Protection, Purging (liquid or gas)
Specifications*	PSS EML3020 A-EN



LG01 Guided-Wave Radar
 L-band (1 GHz)
Time-Domain Reflectometry (TDR)
Liquids, Pastes, Solids
±3 mm (±0.12")
40 bar / 580 psi
-50°C to +300°C (-58°F to +572°F)
-40°C to +80°C (-40°F to +176°F)
40 m / 130'
Stainless Steel, Hastelloy C
Aluminum, Stainless Steel
Up to 100 m / 328'
ATEX, IECEx, FM, CSA, NEPSI, SIL, NACE
HART, FOUNDATION Fieldbus, Profibus PA
ANSI, EN / DIN, JIS, NPT-Thread
IP66 / 67
Heating / Cooling, Weather Protection, Purging (liquid or gas)
PSS EML3010 A-EN

¹ Others on Request.

^{*} Please use this term in our search window on www.schneider-electric.com to access more product details.

Accutech Wireless Product Portfolio





www.schneider-electric.com 66

TM10 – Turbine Meter Totalizer

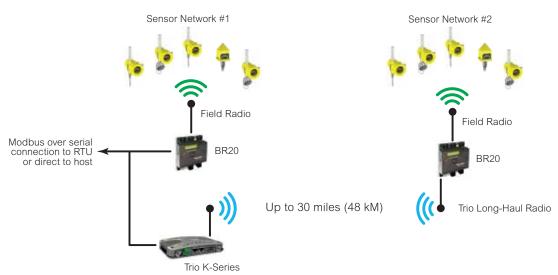


Rapid Deploy Wireless Instrumentation Solutions for Telemetry and Remote SCADA

Where traditional instruments struggle with operation and budget goals, Accutech wireless instrumentation provides the solution.

Accurate measurement is vital to gain process knowledge. Companies are increasingly forced to measure process variables that are difficult to reach and expensive to support. Distance, hazardous environments, and absence of power are just a few of the hurdles faced. With operational efficiency as the primary goal, the deployment of self-powered wireless instrumentation provides the knowledge you need at an affordable price.





With a wide range of available instruments for temperature, pressure, flow, level, and more, Accutech is suited to many industrial applications, including upstream oil and gas and remote plant applications in water and wastewater.

Accurate field instruments are self-contained with power, radio, and sensor, making them easy to install. The high-performance, license-free radio, and long-lasting battery reduce support costs while delivering your valuable data.

Take Ownership of Your Field Instrument Network

Accutech instrumentation offers a versatile selection of instruments and base radios with performance-enhancing options that can satisfy any application.



Installation of a complete wireless instrument network cannot be easier, with push button configuration, integrated link tests, and rugged compact designs.

Reliable, self-powered, spread-spectrum radios (900 MHz and 2.4 GHz) provide effective network connectivity and long-term service.

Tested for use in hazardous locations, Accutech field instruments can function in extreme temperatures.

Flexible Wireless Communication

Accutech networks use 900 MHz or 2.4 GHz license-free, frequency-hopping, spread-spectrum radios, offering superior ranges of up to 3,000 ft (~1,000 m) using standard integrated antennas. Extended-reach options include external directional antennas and an integrated Trio™ long-haul data radio that offers 256-bit AES encryption.

Easily Configured, Highly Scalable Deployment

Each Accutech base radio can support 100 field instruments with up to 1 sec sampling on instruments. For extended scalability 256 base radios can coexist. Push button configuration and simple link test features allow entire networks to be deployed in hours.

Ease of Use, Low Maintenance

Standard Accutech field units include a single D Cell Lithium Thionyl battery that offers up to ten years of service, depending on data rates and battery options. Advance notification is provided several weeks before a new field-replaceable battery is required.



A Toolset for Challenging Applications

Tested for use in harsh locations, Accutech field instruments can function in extreme environments of temperature and humidity and come with a three-year warranty.



Accutech is available in a versatile selection of instruments and base radios with performance-enhancing options that can satisfy any application. Optional external sensor configurations allow installation in below-ground areas or on process equipment that is hard to reach. External high-gain antennas are available for complex environments where considerable obstructions require ultra-long reach.

With this kind of flexibility, Accutech becomes a key element in any challenging application:

- Wireless Wellhead monitoring and control (including plunger arrival)
- Tank level measurement (with dual float liquid interface option)
- Environmental monitoring (storm water, irrigation, reservoirs)
- Pressure measurement in any process, from 5 psi to 15,000 psi.
- Monitoring remote sites with discrete input switches
- Delivering 4-20 mA signals from third-party analog instruments

Maximize Return on Investment While Improving Efficiency and Safety

Engineered for challenging applications, Accutech networks help to reduce costs and lessen holes in your operational data monitoring.

- Reducing installation costs: Reduce cabling, trenching, and conduit costs. Self-powered means no regenerative power systems.
- Increased productivity: Monitor process variables you could not before. Quick configuration, instant connectivity, and little maintenance.
- Enhanced safety: Integrated field units tested for harsh locations enable data point monitoring in tough environments.



Industry Standard Connectivity

Accutech supports industry standard Modbus protocol, providing interoperability with a wide range of industrial equipment and host systems.

Certified and Durable

With NEMA 4X packaging, Accutech products are designed for demanding applications and are certified CSA Class 1, Div 1, and ATEX/IECEx (-ai and -d). A push button interface enables configuration in hazardous environments.

Configure and Monitor from Base Radio

Accutech Manager configuration and management software provides a user-friendly commissioning interface for Accutech networks, offering remote configuration and firmware upgrades, enhanced diagnostics, field unit authentication to base radio, and trending/data collection.

Accutech



BR10

Base Radio

- Supports 100 field units with 915 MHz or 2.4 GHz radio
- Serial Modbus via RS-485
- · Remote antenna option
- 10-30 V dc input power
- CSA Class 1, Div 1 (xp)
- · ATEX / IECEx -d
- · Data Sheet*: BR10



BR20

- **Base Radio** · DIN rail mount
- Supports 100 field units with 915 MHz or 2.4 GHz radio
- Optional Trio data radio for long-haul connectivity with host
- Serial Modbus via RS-485
- 11-30 V dc input power
- · CSA Class 1. Div 2
- ATEX / IECEx -n
- Data Sheet*: BR20



AI10 / AV10

Current / Voltage Multi-Input Field Unit

- Accuracy: ±0.1% of full scale reading at reference conditions
- Dual current (4-20 mA) or voltage (0-10 V) analog inputs
- Includes dual contact closure
- Remote antenna option
- NEMA 4X enclosure
- CSA Class 1. Div 1 (IS)
- ATEX / IECEx -ia
- Data Sheet*: AI10 / AV10



AP10

Absolute Pressure Field Unit

- Accuracy:
 - ±0.25% of full scale at 20°C (68°F)
 - +0.5% of URL
- 30 psia and 250 psia max pressure options
- NEMA 4X housing
- Remote antenna and remote sensor option
- CSA Class 1, Div 1 (IS)
- ATEX / IECEx -ia
- Data Sheet*: AP10



DP20

Differential Pressure Field Unit

- Accuracy: ±0.2% of URL
- Available in five different pressure ranges:
 - ±100 in H₂O
 - ±300 in H_aO
 - -25 psi to +25 psi
 - -25 psi to +100 psi
 - -25 psi to +300 psi
- NEMA 4X housing
- · Remote antenna option
- CSA Class 1, Div 1 (IS)
- ATEX / IECEx -ia
- · Data Sheet*: DP20



FL10

Float Level Field Unit

- For use with Siemens 2,000 series probes
- 1/4" and 1/2" resolution options
- · Lengths up to 30'
- Single float or dual float for liquids interface
- NEMA 4X housing
- Remote antenna option
- CSA Class 1, Div 1 (IS)
- Available in North America only
- · Data Sheet*: FL10



GL10

Gauge Level Field Unit

- · Accuracy:
 - ±0.25% of full scale at 20°C (68°F)
 - ±0.5% of URL
- 15 psig and 30 psig max pressure options
- Specific gravity correction and multiple units of measure selection
- NEMA 4X housing
- Remote antenna and remote sensor option
- · CSA Class 1, Div 1 (IS)
- · ATEX / IECEx -ia
- · Data Sheet*: GL10



GP10

Gauge Pressure Field Unit

- Accuracy:
 - ±0.25% of full scale at 20°C
 - ±0.25% of URL (15,000 psig)
 - $-\pm 0.3\%$ of URL (2,500 & 5,000 psig)
 - ±0.5% of URL (5, 15, 30, 100, 250, 1,000 & 10,000 psig)
- 5, 15, 30, 100, 250, 1,000, 2,500, 5,000, 10,000, 15,000 psig
- NEMA 4X housing
- · Remote antenna and remote sensor option
- CSA Class 1, Div 1 (IS)
- ATEX / IECEx -ia
- · Data Sheet*: GP10



RT10

RTD Temperature Field Unit

- Electronics accuracy: ±0.1% of reading
- 4-wire 100 or 1,000 ohm DIN RTD
- Integrated RTD or junction box option for customer supplied RTD
- NEMA 4X housing
- Remote antenna and remote sensor option
- CSA Class 1, Div 1 (IS)
- · ATEX / IECEx -ia
- · Data Sheet*: RT10



SI10

Switch Input Field Unit

- Dual contact closure switch input with counter function
- Counter frequency up to 5 Hz
- Optional dual switch dry contact outputs capable of switching 1 A @ 30 V
- Remote antenna option
- NEMA 4X housing
- CSA Class 1, Div 1 (IS) for models without outputs; Div 2 with outputs
- ATEX / IECEx -ia for models without outputs; IECEx -d for models with outputs
- · Data Sheet*: SI10



SL10

Submersible Level Field Unit

- Submersible hydrostatic pressure sensor
- Accuracy: ±0.5% of URL
- Pressure ratings up to 30 psi (2 Bar), lengths to 15 m (75')
- · Vent to atmosphere or to tank
- · Remote antenna option
- NEMA 4X housing
- · CSA Class 1, Div 1 (IS)
- ATEX / IECEx -ia
- · Data Sheet*: SL10



TC10

Thermocouple Temperature Field Unit

- Types B, C, E, J, K, L, N, S, T, U
- Electronics accuracy: ±0.1% of full scale reading
- Integrated single T/C or junction box option that supports dual customer supplied T/Cs
- NEMA 4X housing
- · Remote antenna option
- CSA Class 1, Div 1 (IS)
- ATEX / IECEx -ia
- Data Sheet*: TC10



TM10

Turbine Meter Totaliser Field Unit

- Interfaces many 2-wire magnetic pickups
- · Instantaneous flow and totalized values
- Frequency 1 Hz to 10 KHz
- NEMA 4X housing
- · Remote antenna option
- · CSA Class 1, Div 1 (IS)
- ATEX / IECEx -ia
- Data Sheet*: TM10



VC10

Valve Controller Field Unit

- Accuracy: ±0.25% of full scale reading
- Sales valve actuation and controlControl and monitoring of plunger
- lift systemsStart-up and default configuration
- Start-up and default configuration options
- Integrated pressure sensor for active control of solenoid pulse width
- Two digital inputs, for plunger arrival and discrete input applications
- CSA Class 1, Div 1, hazardous location certified
- Data Sheet*: VC10



4AO / 8SW / 4AO-8SW

Output Modules

- Direct connection between Accutech base radios and DCS or process control systems
- Provides analog and discrete outputs from associated field units
- · DIN rail-mounted
- Stackable (25 max, 100 AO, 200 DO)
- · Three models available:
 - 4-channel analog output
 - 8-point contact closure
- Combination of 4-channel analog / 8-contact
- Data Sheet*: 4AO / 8SW / 4AO-8SW

73

^{*} Please use this term in our search window on www.schneider-electric.com to access more product details.



Measuring Up to the Future

Foxboro instruments offer complete, bi-directional communications in multiple protocols, including fieldbus. You receive a seamless integration of our world-renowned systems and services into a single, unified automation and information platform that covers all facets of your field and plant operations.

The result: Significant increases in utilization and productivity of your people, equipment, energy use, and inventory; powerful new functionality; and major savings in time and costs for commissioning, startup, operations, and maintenance.

The story of Foxboro Field Devices is never-ending. So, no matter what challenges your future may bring, our commitment to excellence and ongoing innovation means you can trust that Foxboro instrumentation will measure up.



Want more information?

Want to stay informed of current and future developments? Need in-depth spec sheets and equipment drawings? Access the information you want anytime at www.schneider-electric.com.



Foxboro

38 Neponset Avenue Foxboro, Massachusetts 02035 USA Toll free within the USA 1-888-746-6477 Global +1-508-549-2424

www.schneider-electric.com

February 2017

Part Number: FD-BR-006

Foxboro, Foxboro Evo, Avantis, IMServ, InFusion, Schneider Electric, SimSci, Skelta, Triconex and Wonderware are trademarks of Schneider Electric (SE), its subsidiaries or affiliates. All other brands and product names may be trademarks of their respective owners.

©2017 Schneider Electric, Inc. All rights reserved. No part of the material protected by this copyright may be reproduced or utilized in any form or by any means, electronic or mechanical, including photocopying, recording, broadcasting, or by an information storage and retrieval system, without permission in writing from Schneider Electric, Inc.