# Foxboro® 876EC Transmitter

For Electrodeless Conductivity



## Model 876EC Transmitter Description

The Foxboro brand Model 876EC is a 2-wire loop powered intelligent transmitter that, when used with appropriate electrochemical sensors, provides measurement, local display and transmission of electrodeless conductivity or concentration. The transmitter outputs a HART digital signal and a 4 to 20 mA analog output.

For electrodeless conductivity applications requiring a two-wire, loop powered transmitter, the Foxboro brand Model 876EC with Foxboro sensors provides the most flexible solution for wide ranging application conditions. Unlike other electrodeless conductivity measurement solutions, the Foxboro offering provides the widest choice of sensing and configuration selections, resulting in the best possible match for your application. The result is long service life, quick and easy application set changes, and savings in both material and labor costs.

### Summary

The Foxboro Model 876EC is a full featured transmitter for electrodeless conductivity applications. It offers easy configurability, a rugged field-mounted enclosure for the most challenging industrial environments and agency certifications for hazardous electrical areas. HART communications and a time saving HART Device Type Manager integrates with your plant asset management strategies.

#### **Business Value**

Unlike other electrodeless conductivity measurement solutions, the Foxboro offering provides the widest choice of sensing and configuration selections, resulting in the best possible match for your application. The result is long service life, quick and easy application set changes, and savings in both material and labor costs.

Technical Data Sheet fielddevices.Foxboro.com 2

## 876EC Transmitter

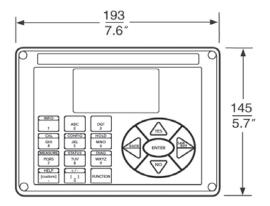
### **Electrodeless Conductivity Measurement**



#### Features / Benefits

#### Application Flexibility:

Transmitter can be rapidly customized to specific application requirements, including conductivity and concentration. Conductivity measurements as low as single digit uS/cm can be resolved; however the transmitter can also measure as high as 2000 mS/cm. One basic transmitter handles all applications, simplifying inventory.



#### Save and Restore Configurations:

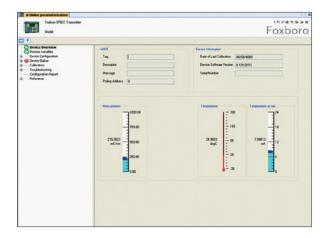
Up to two unique configuration profiles can be saved, facilitating a quick and easy change, saving operator time and cost.

#### Customize and Employ up to Three Applications:

Transmitter can be preconfigured for up to three different applications, each with its own display format, temperature compensation curve, chemical concentration curve (if applicable) and output configuration. Easy switching of applications saves significant time.

#### Auto-switching:

Applications can be auto-switched using userprogrammable switch limits. For example, the transmitter can switch from a wide range conductivity application to a very sensitive one without the need to recalibrate the system for the new range. This results in tremendous time savings for operators, and eliminates common sources of error in critical applications.



HART DTM: A time-saving HART Device Type Manager (DTM) simplifies configuration and troubleshooting and provides trend graph capabilities.

## 876EC Transmitter

## **Electrodeless Conductivity Measurement**



## Model 876PH Transmitter for Electrodeless Conductivity Specifications

**Accuracy:**  $\pm 1\%$  of absolute reading within specified range for sensor

Stability (After 6 Months): Twice the absolute measurement accuracy value

**NAMUR Compliance:** NAMUR NE 43 for analog overrange and underrange

NAMUR NE 21 for interference immunity requirements

**Electromagnetic Compatibility (EMC):** Complies with European EMC Directive 2004/108/EC by conforming

to EN 61326-1:2006

**Display Format (Selectable):** From 9.999 uS/cm to 9999 mS/cm

Available display format depends on sensor type and units of

measurement selected

**Temperature Inputs:** 100 ohm or 1000 ohm platinum RTD, 100 kohm thermistor

**Temperature Compensation:** Absolute, NaCl, H2SO4, NaOH, linear, custom and several other

standard types

**Sensor Compatibility:** 871EC, 871FT, EP307 and FT10 Series

Output Hold: Hold OFF, Hold at PRESENT value, or Hold at MANUAL value

**History Log:** 100 most recent events stored in nonvolatile memory

**Environmental and Corrosion Resistance:** IP66 and NEMA 4X

**Electrical Safety Specifications:** Approved by FM, ATEX, CSA, IECEx and NEPSI.

Zone 0 and Zone 2, Divisions 1 and 2

#### Sensors Available for the 876EC Transmitter



FT10 Non-Invasive, Nonmetallic Flow-Through Sensor



871EC Insertion/Submersion Sensors



871FT Sanitary and Industrial Flow-Through Sensors

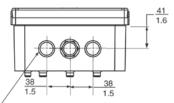
## 876EC Transmitter

## **Electrodeless Conductivity Measurement**

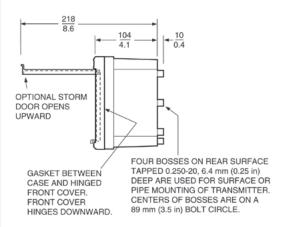


## **Model Code Specifications**

Description	del
Intelligent Transmitter for Electrodeless Conductivity	
Measurement876	EC
Output Signal	
Intelligent; Digital HART and 4 to 20 mAT	
Enclosure Mounting	
Panel MountingW	
Surface MountingX	
Pipe Mounting (Horizontal or Vertical Pipe)Y	
Electrical Safety (contact Foxboro for the current	
status of certifications)	
ATEX intrinsically safe; II 1 G, Ex ia IIC, Zone 0AA	
ATEX intrinsically safe for II 3 G, Ex ic IIC, Zone 2AN	
CSA intrinsically safe; Class I, II, III, Division 1;	
and Ex ia IIC, Zone 0CA	
CSA for Class I, II, III, Division 2; and energy limited	
for Ex nL IIC, Zone 2	
FM intrinsically safe; Class I, II, III, Division 1; and AEx ia IIC, Zone 0FA	
FM nonincendive; Class I, II, III, Division 2;	
and energy limited for AEx nC IIC, Zone 2FN	
IECEx intrinsically safe; II 1 G, Ex ia IIC, Zone 0DA	
IECEx intrinsically safe II 3 G, Ex ic IIC and Ex nL IIC, Zone 2 DN	
NEPSI, Ex ia IIC Ga; intrinsically safe for Zone 0NA	
NEPSI, Ex ic IIC Gc; intrinsically safe for Zone 2NN	
No CertificationZZ	
Optional Selections	
Special per Engineering Order (a)1	
Storm Door (b)7	
Detailed Instruction Manual (c)M	



TWO 22 mm (0.87 in) DIAMETER HOLES FOR FIELD WIRING ENTRY. NEMA PLUG IN CENTER HOLE CAN BE REMOVED FOR ADDITIONAL WIRING.



- (a) Provides ability to preconfigure the instrument with custom temperature compensation.
- (b) Used to protect front panel controls, particularly in field mounting applications.
- (c) A CD-ROM is shipped as standard with each transmitter. and Process Electrode Seal.



